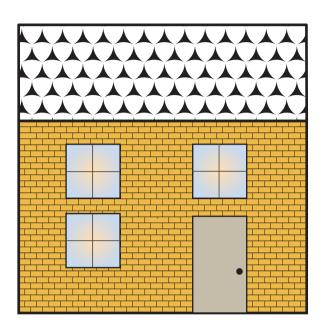

Tiles 2


What is the area of each shape? Use square-inch tiles.

1. _____ square inches







2. _____ square inches



3. _____ square inches

209





4. ____square inches

- 5. _____ square inches
- 6. Which two shapes have the same area? Show or tell how you know.

7. Which shape has an area larger than Shape 4?