## **Midyear Test**

## Part 1

Solve the following problems. You may use base-ten pieces, number lines, and the *Addition Strategies Menu* and *Subtraction Strategies Menu* in the Reference section of the *Student Guide*. Estimate to be sure your answer is reasonable.

1. In an average year it rains 51 days in El Paso, Texas, and 139 days in Columbus, Ohio. How many more days does it rain in Columbus than in El Paso? Show or tell how you found your answer.

2. A computer costs \$1166 and a printer costs \$849. What is the total cost of the computer and printer? Show or tell how you found your answer.

**3.** 2436 +6579

**4.** 4321 -1789

**5.** 502 -198

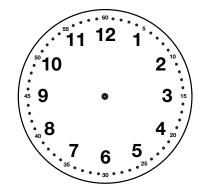
**6.** Show the estimation strategy you used to check if your answer to Question 3 is reasonable.

7. Use addition to check your answer for Question 4.

**8.** Show or tell how to solve Question 5 using mental math.

Solve the following problems. You may use a ruler, number line, base-ten pieces, counters, or an individual clock.

- 9. A. Draw the time 1:35 on the clock.
  - B. Write what time it will be 40 minutes later.



**10.**  $6 \times 4 = ?$  Write a story and draw a picture about  $6 \times 4$ . Write a complete number sentence on your picture.

11. The largest hammerhead shark ever caught weighed 1280 pounds. The largest swordfish ever caught weighed 1182 pounds. The largest greenland shark ever caught weighed 1936 pounds. Put these numbers in order from smallest to largest.

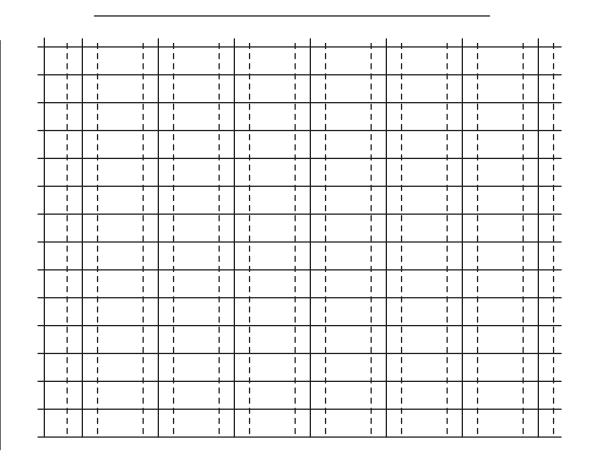
smallest largest

**Assessment Master** 

**12. A.** All the students in Kim's gym class tried to do pull-ups. Here is the data table that shows how many they did. Make a bar graph of the data on the graph below.

Pull-ups in Gym

Number of Pull-ups	Number of Students
0	10
1	3
2	3
3	4
4	2
5	0
6	1

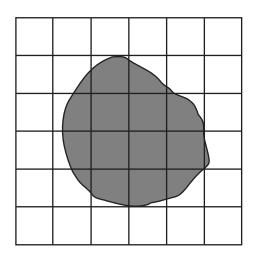


Number of Pull-ups

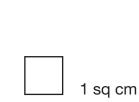
Use your data table or graph.

- **B.** How many students completed 3 pull-ups? \_\_\_\_\_
- C. How many pull-ups were completed by 4 students? \_\_\_\_\_
- D. What was the most common number of pull-ups that students were able to do?

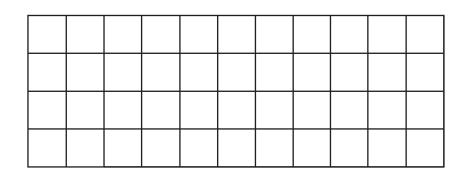
**13. A.** Find the area inside the following shape.



Area: \_\_\_\_\_

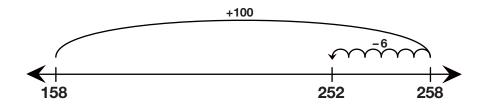


**B.** Draw a different shape with the same area.



**14. A.** Solve 158 + 94.

**B.** Jason solved the same problem. Do you agree with his answer? Tell why or why not.



**C.** Use Jason's method to solve 56 + 97.



**15. A.** A +5 constant hopper starts at 0 and makes 4 hops. Show the hops on the number line. On what number will it land?



**B.** Write a number sentence for Question 15A.

**16. A.** Rosa is selling candy for her soccer team. Fill in the missing information in the table and then use it to answer the questions.

Cost of Candy Boxes

Number of Boxes	Cost in Dollars		
1	\$2.50		
2	\$5.00		
3			
	\$10.00		
5			
6			
7			
	\$20.00		
	\$22.50		
10	\$25.00		

- B. How much do four boxes of candy cost?
- **C.** How much do seven boxes of candy cost?
- **D.** Show or tell how you found your answer for Question C.
- **E.** Find how much 20 boxes of candy cost. Show or tell how you solved the problem.

**17.** Maya and Eric used base-ten pieces to show the Chocos they packaged at the TIMS Candy Company.



**A.** How many Chocos did they package? Write a number sentence to match the pieces.

**B.** Did Maya and Eric use the Fewest Pieces Rule? If not, use base-ten shorthand to show the fewest pieces.

**C.** Write a number sentence to match the fewest pieces.

Name	Date				
MidYear Test Feedback Box	Yes	Yes, but	No, but	No	
MPE1. Know the problem. I read the problem carefully. I know the questions to answer and what information is important.  [Q# 1, 2]					
MPE2. Find a strategy. I choose good tools and an efficient strategy for solving the problem.  [Q# 1, 2]					
MPE3. Check for reasonableness. I look back at my solution to see if my answer makes sense. If it does not, I try again. [Q# 1, 2]					
MPE4. Check my calculations. If I make mistakes, I correct them. [Q# 7]					
MPE5. Show my work. I show or tell how I arrived at my answer so someone else can understand my thinking. [Q# 1, 2, 6–8]					
MPE6. Use labels. I use labels to show what numbers mean. [Q# 1, 2, 10, 12]					